

We're changing how we create learning, together.

+

+

+

That means taking input from our community of users and experts to continually improve our products. Check out these new and upcoming Articulate 360 features developed to help your organization effectively upskill your workforce, boost retention, train new hires, and ensure agility. +

"I love the advanced features and continuous updates."

Troy Johnson, Advent Health

Advent Health

Create flexible content for all training situations with Rise 360

Improve knowledge retention with short-burst training that fits how humans learn. Our new <u>microlearning feature</u> in Rise 360 makes it easy to create bite-size learning focused on a single learning objective.

Tailor your learners' viewing experience with new navigation modes: Continuous and Stepped. Plus, get started in minutes with new microlearning templates designed to speed and inspire content creation.

With a range of fast, flexible authoring options, it's easier than ever to drive powerful learning outcomes with Articulate 360.



74% of customers are creating courses faster with Rise 360 than with their previous authoring app.



Faster Customization

Create accessible training for all learners with Storyline 360 and Rise 360

Accessibility standards and practices are evolving, which means the tools you rely on to create and deliver online learning need to evolve, too.

Rise 360 and Storyline 360 offer a rich collection of features that broadly support Web Content Accessibility Guidelines (WCAG) and Section 508 and are vetted by usability testers who rely on assistive tools like screen readers. Read more about Articulate's <u>commitment to</u> <u>accessibility</u> on our website.

When you create workplace learning with Articulate 360, it's easy to provide accessible experiences with features including:

- Screen reader compatibility
- Accessible text formatting
- Keyboard navigation support

- Alternative text
- Closed captions
- Course playback speed control

"Accessibility is critical to everything we're doing at SAP today. No one should be limited in access to training because the training doesn't fit their needs."

Dave LeFevre, Head of Product Learning Design at SAP



+

+

Faster Customization

+

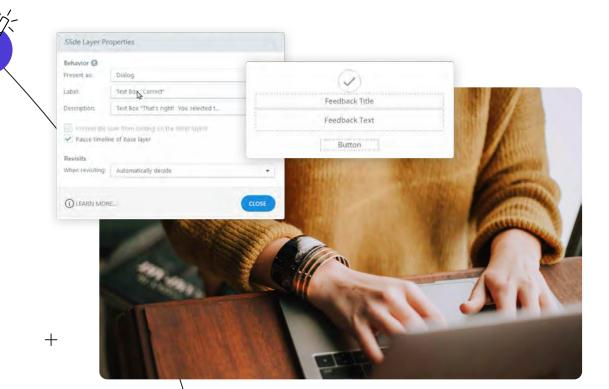
Create custom training in less time with Storyline 360

Optimize your workflow with new <u>Storyline 360 features</u> that make custom creation even easier.

- **Conditional trigger enhancements** let you define two actions for a single trigger instead of needing multiple triggers. Set up conditions to determine which action gets executed.
- The **enhanced color selector** lets you organize custom colors into different palettes to streamline your design workflow.
- With **feedback master defaults**, you can save development time by setting default slide layer properties for your entire project.



84% of customers are creating courses faster with Storyline 360 than with their previous authoring app.

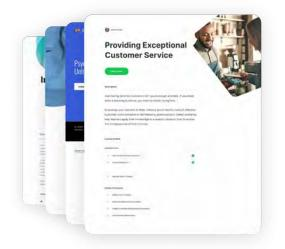


Themes Characters

Video Training Community

Create beautiful training that keeps learners engaged₊with Rise 360, Storyline 360, and Content Library 360

Whether you're an e-learning beginner or a pro, it's easy to create professional-looking training with Articulate 360.



Themes: Course creators in Rise 360 can choose from a variety of <u>stylish</u> <u>themes</u> created by award-winning designers to bring workplace learning to life. Customize courses with new options for cover pages, navigation, headers, colors, fonts, and more.

+



New Photographic Characters: Bring your learning to life with <u>three</u> <u>new characters</u> in Content Library 360: Aliyah, Sarah, and Thomas. Each photographic character comes in three clothing styles—casual, business casual, and corporate—that re°lect a range of work environments.

"We've found that people really love the look and feel of what we develop with Articulate."

Curtis Poole, Avid



articulate 360

Community

+

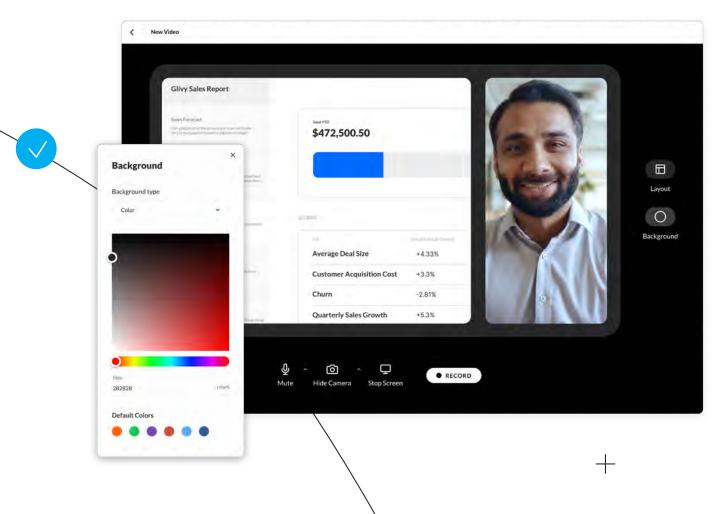
Create engaging video training with Storyline 360 and Rise 360

Coming Soon

Incorporate video into your training with new features coming soon to Rise 360 and Storyline 360.

- **Rise 360:** Combine webcam and screen-share clips to create custom video, then add it to content or publish directly.
- **Rise 360:** Apply layouts and backgrounds, do light editing, and add transition slides to easily customize video design.
- **Storyline 360:** Generate synchronized video transcripts from closed captions so visual content is accessible to all learners, including those who rely on screen readers, use Braille displays, or prefer to read.

+



Bridget Brewer, Box

Video Training Community

Our commitment to help you succeed with Articulate 360 Training and E-Learning Heroes

At Articulate, we understand your team might need help ramping up to the ever-evolving e-learning world—or you might have pros who need a helping hand on a complex topic. **No matter your experience, our subscription includes** <u>robust training</u> <u>resources</u>, support, and community—all at no additional cost.

Customers get unlimited access to 400+ live webinars each year from our world-class training team, led by industry expert, Tom Kuhlmann. Articulate is also home to <u>E-Learning Heroes</u>, the largest community of e-learning developers with over 1 million members.

"The webinars are amazing. They teach you not only what needs to be done in the tool, but also what is best practice in the industry. Which for someone who is just starting up is essential!"

Tutorials **On-Demand Training** Upcoming Webinars Storyline 360 -What would you like to learn about? 5 Things You Need to Know About Accessibility Whether you're new to e-learning or you've been developing training for years, you might he nfused when someone asks you if your courses are accessible. In this webinar, we'll cover hy basic things you need to know about accessibility in e-learning. 5 Ways to Customize Drag-and-Drop Interactions Encourage learners to make decisions and engage with slide content using a drag-and-drop on you can build in minutes. In this webinar, you'll learn how to create and customize a freeform, drag-and-drog interaction quickly in Storyline 360. 5 Ways to Personalize E-Learning Courses Personalizing e-learning content puts learners at the center of the action. Using a custom name of avatar makes the learning experience more engaging and effective. In this session, well cove several ways to personalize courses using Storyline 360.

Articulate is committed to continually improving our products to help you deliver the best possible learning outcomes for your workforce.

It's one reason we offer Articulate 360 as a subscription, ensuring you always have the latest training technology at your fingertips. Be sure to check out our <u>Feature Roadmap</u> to find out which Articulate 360 features we're working on next.

Ready to start creating? Contact <u>sales@articulate.com</u> to learn how Articulate 360 can support your organization's learning and development goals.

Located outside North America? Contact your local reseller.



+

71% of customers have reduced the cost of training by switching to Articulate 360.

